# Activity and Ranging Patterns of *Colobus* angolensis ruwenzorii in Nyungwe Forest, Rwanda: Possible Costs of Large Group Size

Peter J. Fashing, 1,2,3,8 Felix Mulindahabi, 4 Jean-Baptiste Gakima, 4 Michel Masozera, 4 Ian Mununura, 4 Andrew J. Plumptre, 5 and Nga Nguyen 6,7

Received January 13, 2005; revision June 24, 2005; accepted October 31, 2005; Published Online May 24, 2007

With group sizes sometimes >300 individuals, the Angolan black-and-white colobus (Colobus angolensis ruwenzorii) population in Nyungwe Forest, Rwanda is an intriguing exception to the tendency for folivores to live in smaller groups than expected relative to body size. Researchers have hypothesized that the unusually high quality of foliage at Nyungwe allows colobus there to avoid intragroup feeding competition, releasing constraints on the formation of large groups (Fimbel et al., 2001). We collected data on the activity and ranging patterns of a >300-member Nyungwe colobus group and compared our results to those from smaller groups in other black-and-white colobus (Colobus spp.) populations. Colobus at Nyungwe spent far more time feeding and moving (62%) and far less time resting (32%) than black-and-white colobus at any other site. The annual home range of the Nyungwe

<sup>&</sup>lt;sup>1</sup>Department of Science and Conservation, Pittsburgh Zoo and PPG Aquarium, One Wild Place, Pittsburgh, Pennsylvania 15206.

<sup>&</sup>lt;sup>2</sup>Department of Biological Sciences, Carnegie Mellon University, Pittsburgh, Pennsylvania 15206.

<sup>&</sup>lt;sup>3</sup>Department of Anthropology, University of Pittsburgh, Pittsburgh, Pennsylvania 15206.

<sup>&</sup>lt;sup>4</sup>Projet Conservation de la Forêt de Nyungwe, Wildlife Conservation Society, Gisakura, Rwanda.

<sup>&</sup>lt;sup>5</sup> Albertine Rift Programme, Wildlife Conservation Society, P.O. Box 7487, Kampala, Uganda.
<sup>6</sup> Department of Ecology and Evolutionary Biology, Princeton University, Princeton, New Jersey 08544.

<sup>&</sup>lt;sup>7</sup>Department of Conservation and Science, Cleveland Metroparks Zoo, 3900 Wildlife Way, Cleveland, Ohio 44109.

<sup>&</sup>lt;sup>8</sup>To whom correspondence should be addressed; e-mail: peterfashing@gmail.com.

colobus was also many times larger (95% minimum convex polygon: 20.7 km²; 95% fixed kernel: 24.4 km²) than those for other populations. We terminated our research after the group engaged in an unprecedented migration among black-and-white colobus by moving 13 km south of their former range. Our results suggest that intragroup scramble competition may be more intense than originally believed within the large colobus groups at Nyungwe and that long periods of resource renewal may be necessary after a large colobus group passes through an area, thereby potentially helping to explain their wide ranging patterns. We discuss the socioecological convergence between the Nyungwe colobus and Chinese snub-nosed monkeys (Rhinopithecus spp.) and suggest directions for future research on the unique black-and-white colobus population at Nyungwe.

**KEY WORDS:** Colobine; Fixed kernel; Folivore paradox; Minimum convex polygon; *Rhinopithecus*; Scramble competition.

#### INTRODUCTION

The availability and spatial patterning of food resources affect the activity and ranging patterns of many primates (Bennett, 1986; Boinski, 1987; Clutton-Brock, 1975; Kinnaird and O'Brien, 2000; Milton, 1980; Olupot et al., 1997; Watts, 1998; Zhang, 1995). Because leaves are more abundant and evenly distributed than fruits and insects, folivores generally spend less time feeding and moving, more time resting, travel shorter distances per day, and occupy smaller home ranges than frugivores and insectivores (Clutton-Brock and Harvey, 1977b). These behavioral patterns are associated with a strategy of energy conservation typical of many folivores (Dasilva, 1992, 1993; Milton, 1998; Oates, 1977a; Stanford, 1991). The group sizes of folivores also tend to be smaller than those of other primates of similar body size (Clutton-Brock and Harvey, 1977a), a phenomenon labeled the folivore paradox because the relative ubiquity of their foods suggests folivores ought to be able to form large groups (Steenbeek and van Schaik, 2001). Few empirical studies have attempted to explain the folivore paradox, though researchers have suggested that social factors such as infanticide risk may limit group size for some populations (Chapman and Pavelka, 2005; Crockett and Janson, 2000; Steenbeek and van Schaik, 2001), while food competition may limit group size for others (Fashing, 2001; Gillespie and Chapman, 2001; Teichroeb et al., 2003).

The Angolan black-and-white colobus (*Colobus angolensis*) population in Nyungwe Forest, Rwanda is an intriguing exception to the tendency of folivores to live in relatively small groups. Though other populations

of black-and-white colobus<sup>1</sup> typically feature groups ranging in size from 2 to 20 (Fashing, 2006; Oates, 1994), colobus group sizes at Nyungwe sometimes exceed 300 individuals (Fimbel et al., 2001; Plumptre et al., 2002). Fimbel et al. (2001) provided intriguing evidence that the unusually high quality of the leaf forage at Nyungwe facilitates the formation of exceptionally large colobus groups at this site. They argued that the superabundance of leaves with high protein/fiber ratios at Nyungwe ensures that the colobus there experience essentially no intragroup feeding competition. Though researchers have intensively investigated the diet of the large colobus groups at Nyungwe (Fimbel et al., 2001; Vedder and Fashing, 2002), few data are available on other aspects of the colobus' behavior and ecology. To address this deficiency, we studied the activity and ranging patterns of a >300member Nyungwe colobus group. Here, we report our results and compare them to those from other field studies of black-and-white colobus living in smaller groups. Based on these comparisons, we assess the extent to which there may be costs to large group size for Angolan black-and-white colobus at Nyungwe. We also discuss the curious socioecological convergence between the Nyungwe colobus and the snub-nosed monkeys (Rhinopithecus spp.) inhabiting the temperate and subtropical forests of China. Lastly, we suggest future directions for research on the unique colobus population at Nyungwe.

#### **METHODS**

# **Study Site**

The Nyungwe Forest  $(2^{\circ}17'-2^{\circ}50'S)$  and  $29^{\circ}07'-29^{\circ}26'E$ ; elevation  $1600-2950\,\mathrm{m}$ ) is one of the largest and most important montane forests remaining in Africa. Recently gazetted as a National Park to protect its extensive floral and faunal diversity (Anonymous, 2004), Nyungwe covers  $970\,\mathrm{km}^2$  in southwest Rwanda (Plumptre *et al.*, 2002; Weber, 1989). It is home to  $\geq 13$  nonhuman primate species, including Angolan black-and-white colobus (*Colobus angolensis*), chimpanzees (*Pan troglodytes*), and the Albertine Rift-endemic owl-faced guenon (*Cercopithecus hamlyni*) (Plumptre *et al.*, 2002).

Nyungwe consists of a mixture of primary and secondary forest interspersed with several large marshes. Though  $\geq 100$  large tree [ $\geq 30$  cm diameter at breast height (DBH)] species occur at Nyungwe, 5 of them—

 $<sup>^{1}</sup>$ The term black-and-white colobus as used here refers to all 5 Colobus spp. collectively as in Groves (2001).

Syzygium guineense (Myrtaceae), Macaranga kilimandscharica (Euphorbiaceae), Carapa grandiflora (Meliaceae), Strombosia scheffleri (Olacaceae), and Hagenia abyssinica (Rosaceae)—account for 51% of the large stems (Plumptre et al., 2002, unpub. data). Further, 52% of the large stems at Nyungwe belong to just 3 families: Euphorbiaceae, Myrtaceae, and Meliaceae (Table I; Plumptre et al., 2002). In addition to trees and shrubs, an unusually dense layer of terrestrial herbaceous vegetation blankets the steep slopes at Nyungwe (Fimbel et al., 2001; Maisels et al., 2001). Many forms of human disturbance occur in the forest, including fires, tree cutting, gold mining, honey collection, trapping, and poaching (Fimbel and Kristensen, 1994; Plumptre et al., 2002). Rainfall averages 1744 mm/yr, with July and August the only months when rainfall drops well below 100 mm (Sun et al., 1996). Temperature ranges from a mean daily maximum of 19.6°C to a mean daily minimum of 10.9°C (Sun et al., 1996).

We carried out most of our research on *Colobus angolensis* at Uwinka study site, in the northwest portion of the park. However, by the end of our study, the group had relocated to Bweyeye, 13 km south of Uwinka.

# **Study Species**

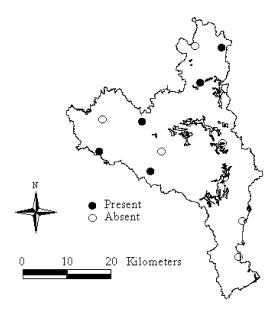
Colobus angolensis is 1 of 5 species of black-and-white colobus that live in the forests of tropical Africa (Groves, 2001). The range of Colobus angolensis extends from eastern Kenya to western D. R. Congo and they live in a wide variety of habitats, including lowland, coastal, gallery, and montane forests (Fashing, 2006). The ecological flexibility of Colobus angolensis is also apparent in the diversity of their diet both within and between sites. Though leaves comprised a substantial part of the diet in all 5 long-term studies to date (Diani, Kenya: Moreno-Black and Maples, 1977; Salonga, D. R. Congo: Maisels et al., 1994; Ituri, D. R. Congo: Bocian, 1997; Nyungwe: Fimbel et al., 2001 and Vedder and Fashing, 2002), Colobus angolensis at Salonga, Ituri, and Nyungwe frequently ate seeds (Bocian, 1997; Maisels et al., 1994; Vedder and Fashing, 2002), and in 1 study at Nyungwe often ate lichen and seeds (Vedder and Fashing, 2002).

Groups of *Colobus angolensis* typically include 2–20 individuals, with ≥1 adult males, several adult females, and their dependent offspring (Bocian, 1997; Groves, 1973; Kanga, 2001; Kanga and Heidi, 1999/2000; Maisels *et al.*, 1994). However, *Colobus angolensis* at Nyungwe are unusual in that some groups consist of permanent associations of >300 individuals (Fimbel *et al.*, 2001). Social organization within these large groups remains unknown beyond that many males, females, and immatures are clearly present (Fashing, *pers. obs.*). Researchers have occasionally spotted small

Table I. The 5 most abundant tree families and their relative densities, i.e., percentage contribution to the total number of stems, at 7 Colobus spp. study sites

Rank	Nyungwe, Rwanda <sup>a,e,j</sup>	Doula-Edea, Cameroon <sup>b,f,k</sup>	Salonga, D.R. $Congo^{a,g,l}$	Kakamega, Kenya <sup>c,g,m</sup>	Taï, Ivory Coast <sup>d,h,n</sup>	Forêt des Abeilles, Gabon <sup>b,i,o</sup>	Kibale, Uganda <sup>c,f,p</sup>
1	Euphorbiaceae (26%)	Euphorbiaceae (49%)	Caesalpinaceae (39%)	Moraceae (31%)	Ebenaceae (29%)	Caesalpinaceae (24%)	Ulmaceae (24%)
2	Myrtaceae (18%)	Fabaceae (11%)	Annonaceae (7%)	Ulmaceae (13%)	Euphorbiaceae (8%)	Burseraceae (14%)	Bignoniaceae (19%)
3	Meliaceae (8%)	Clusiaceae (5%)	Euphorbiaceae (7%)	Euphorbiaceae (11%)	Annonaceae (6%)	Ebenaceae (8%)	Ebenaceae (11%)
4	Olacaceae (5%)	Anacardaceae (5%)	Burseraceae (7%)	Apocynaceae (9%)	Mimosaceae (6%)	Mimosaceae (5%)	Moraceae (6%)
5	Clusiaceae (5%)	Olacaceae (5%)	Olacaceae (6%)	Sapotaceae (6%)	Melastomaceae (6%)	Olacaceae (5%)	Rutaceae (5%)

Italics denote the top 5 families at Nyungwe as well as instances where the same families are among the top 5 at other sites.  ${}^aColobus\ angolensis\ present;\, {}^bC.\ satanas\ present;\, {}^cC.\ guereza\ present;\, {}^dC.\ polykomos\ present.$   ${}^etrees\ \ge 30\ cm\ DBH;\, {}^ftrees\ \ge 50\ cm\ GBH;\, {}^gtrees\ \ge 15\ cm\ DBH;\, {}^htrees\ > 20\ cm\ GBH;\, {}^itrees\ \ge 10\ cm\ DBH.$   ${}^jPlumptre\ et\ al.\ (2002);\, {}^kMcKey\ (1979);\, {}^lMaisels\ et\ al.\ (1994);\, {}^mFashing\ and\ Gathua\ (2004);\, {}^nKorstjens\ (2001);\, {}^o\ Brugiere\ et\ al.\ (2002);\, {}^pOates$ (1974).



**Fig. 1.** Distribution of *Colobus angolensis* across Nyungwe Forest based on surveys at 13 sites in 1999. (Modified with permission from Plumptre *et al.*, 2002.)

(<50 members) groups during surveys, though these groups have not yet been studied (Fimbel *et al.*, 2001; Mulindahabi, *pers. obs.*). Surveys also suggest that colobus are distributed unevenly across the forest (Fig. 1) and that their density is low, though researchers have not yet conducted line-transect censuses to estimate colobus abundance at Nyungwe (Plumptre *et al.*, 2002).

We chose to study the same group (Rose group) of *Colobus angolensis* that Fimbel *et al.* (2001) previously investigated in 1993. Rose group comprised >300 individuals, though we did not obtain an exact count, and occupied elevations of 1985–2415 m (mean = 2278 m). The presence of 1 marker individual, an easily identifiable adult female missing part of her tail, as well as the fact that she and her group mates were the only colobus we encountered that did not flee from observers, helped ensure we were following Rose group.

# **Data Collection and Analysis**

Plumptre designed and implemented most of the data collection protocols for the first phase of this study (1998–99), for which, after a training

period, Gakima and Mulindahabi collected most of the data. Fashing and Nguyen spent 5 wk at Nyungwe in April–May, 2000 during which they initiated the second phase of the study (2000–01), for which Gakima and Mulindahabi again collected most of the data. Because Rose group occupied such a large home range and spent much time several h hike away from the research station at Uwinka, we typically began observations at *ca.* 10:00 h and ended at *ca.* 15:00 h.

# Activity Budgets

We collected activity budget data on 38 d from November 1998 to October 1999. We selected a focal adult individual opportunistically when we reached the group and recorded its behavior via scan sampling at 30-min intervals throughout the remainder of the day. If we lost the focal individual before the end of the day, we located another adult in the area and followed it for as long as possible. We conducted an average of  $9.9 \pm 0.4$  scan samples (n=378) per d. We recorded the subject's behavior instantaneously at the time of the scan and categorized it as rest, move, feed, groom, aggression, or other. Rest includes all instances in which the subject was inactive. Move includes any locomotor behavior resulting in a change in spatial position. Feed includes the acts of plucking, masticating, or swallowing food. Groom includes instances when the subject was either cleaning or exploring the fur of another individual or having its own fur cleaned or explored by another individual. Aggression includes instances in which the subject was either the actor or recipient in an attack or chase.

# Ranging Patterns

We obtained GPS (Global Positioning System) readings of Rose group's location via a portable Garmin GPS unit on 89 d from November 1998 to October 1999 and on 32 d from May 2000 to February 2001. On 51 d during the first period, we recorded only a single reading (*ca.* 10:00 h.) at a location estimated to be the center of Rose group. We conducted longer follows of Rose group on 38 additional days during the first period, during which we obtained GPS readings every 30 min at the location of the same focal adult individual on which we were also conducting activity scans. During the second study period, we obtained GPS readings at irregular intervals beginning *ca.* 10:00 h at locations near the center of the group immediately after each major movement by the group. If we could not pick up a clear satellite signal in the immediate vicinity of the individual(s) owing to heavy canopy cover (Dominy and Duncan, 2001), we moved to a more open

location nearby to obtain the GPS reading. We did not record readings unless the estimated positional error displayed on the GPS unit was  $<30\,\mathrm{m}$ .

We analyzed ranging data via ArcView 3.2 in conjunction with the Animal Movement Analysis Extension (AMAE) to produce estimates of hourly movement rate and home range size (Breslin  $et\,al.$ , 1999; Hooge  $et\,al.$ , 1999). We estimated hourly movement rate based on data from the 26 d in 1998–99 during which we conducted follows of  $\geq 4$  consecutive h. We used the AMAE to determine the distances between GPS locations for consecutive 30-min intervals, from which we calculated a mean distance moved per h.

For analyses of home range size, we used only the first locational data point collected at or after 10:00 h. on each study day to minimize autocorrelation of data (Kernohan *et al.*, 2001). Before we could calculate home range size, however, we had to determine whether Rose group exhibited site fidelity (Hooge *et al.*, 1999). We subjected our data to the Monte Carlo random walk-based test for site fidelity provided by the AMAE. We generated 100 random movement paths from our data points and compared the results with the actual patterns of movement to ensure that group movements were site-faithful (Hooge *et al.*, 1999). Per Hooge *et al.* (1999), we considered site fidelity to exist only when the proportion (*p*) of random movement paths that exceeded actual movement paths in terms of mean squared distances from the center of activity were >.95.

We then estimated home range size via a simple technique [minimum] convex polygon (MCP)] often used in primate studies (Kaplin, 2001; Sterling et al., 2000; Vie et al., 2001) and a complex technique (fixed kernel) generally regarded as the best home range estimator currently available (Kernohan et al., 2001; Seaman et al., 1999; Worton, 1989). MCP analysis involves creating the smallest possible polygon consisting of internal angles  $\leq 180^{\circ}$  that encompasses all the locations at which one has recorded a study individual or group. The technique has 2 major weaknesses: 1) estimates often include large areas the study individual(s) never entered and 2) estimates are often strongly dependent on sample size (Hooge et al., 1999; Worton, 1987). To reduce the influence of the first weakness, we constructed 95% instead of 100% MCPs, which eliminate the 5% of locations furthest from the mean x- and y-coordinates before constructing the polygon. To address the second weakness, we reported our sample size so that future researchers will be aware of the number of locational data points necessary to produce comparable home range estimates (Seaman et al., 1999). In addition, we assessed whether we had collected a sufficient number of data points to achieve a complete measure of home range area by plotting cumulative range area against number of study days grouped into intervals of 5. We regarded range area as fully estimated if the cumulative range area curve reached an asymptote (Robbins and McNeilage, 2003).

Fixed kernel analysis is a nonparametric technique for estimating the utilization distribution—the spatial distribution of an individual's movement along a plane—of an individual or group based on a random sample of locational data points (Worton, 1989). Home range estimates computed with kernel analysis are presented as the smallest area that incorporates a set percentage—most commonly 95% or 50% or both—of the utilization distribution (Kernohan *et al.*, 2001). Locations within the 95% contour represent "the area the animal actually uses" and those within the 50% contour represent "the core area of activity" (Hooge *et al.*, 1999, p. 7). Because the choice of smoothing parameter (*H*) is the most crucial variable influencing estimates of kernel density, it is critical to report the smoothing parameter chosen for a fixed kernel analysis (Kernohan *et al.*, 2001). We allowed the AMAE to choose the most appropriate smoothing factor using least-squares cross-validation (Seaman and Powell, 1996).

#### RESULTS

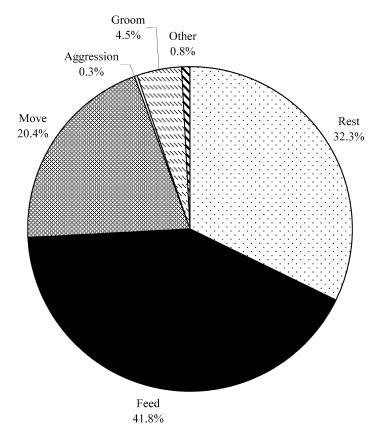
# **Activity Budgets**

Adults in Rose group devoted 62% of their time to feeding and moving (Fig. 2). They spent an additional 32% of their time resting and 5% of their time grooming. Aggression accounted for <1% of activity records though scan sampling regimens are probably prone to underestimating time spent engaged in ephemeral events such as aggression.

Females and males devoted similar amounts of time to feeding (Fig. 3). However, females spent more time moving and grooming than males did and considerably less time resting. The only instance of aggression we recorded during a scan involved a male.

# **Home Range Area**

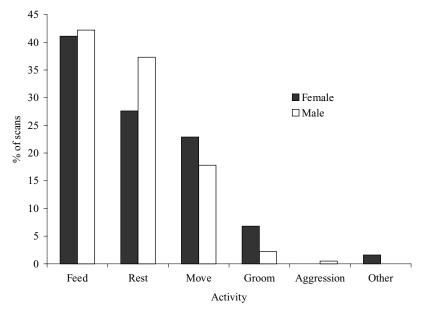
From November 1998–October 1999, the actual movement paths of Rose group diverged significantly from random walks, providing evidence of site fidelity (AMAE Site Fidelity Test, p > .99). The 2 methods we used to estimate home range area for this period yielded similar results (Fig. 4). According to 95% MCP analysis (n = 89), Rose group occupied a home range of 20.7 km<sup>2</sup>. Fixed kernel analysis (n = 89) with H = 542.6 estimated



**Fig. 2.** Activity budget (n = 378 scans on 38 d) for adult *Colobus angolensis* at Nyungwe.

the 95% utilization distribution to be 24.4 km² and the 50% utilization distribution to be 3.2 km². These annual range size estimates are relatively complete because our plot of home range area against cumulative number of study days revealed an initial inflection after only 20 d and became clearly asymptotic after 75 d (Fig. 5).

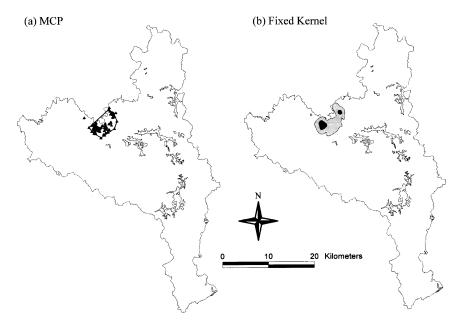
Ranging data from May 2000–February 2001 proved more problematic to analyze. After 24d of study, Rose group suddenly disappeared in October 2000. Repeated searches of their usual home range over the next 2 mo were unsuccessful and we finally relocated the group in January 2001 near the site of Bweyeye, based on the presence of the marker individual and well habituated nature of the group, 13 km south of the nearest point in their previous home range. We then followed them around Bweyeye for



**Fig. 3.** Comparison of activity budgets between adult females (n = 192) and males (n = 185). [We conducted 1 additional scan on an adult of undetermined sex that is not included in the figure.]

3 d in both January and February before we abandoned the study owing to logistical difficulties associated with monitoring the group at their new location. Not surprisingly, ranging data for the 2000–01 study period fail the site fidelity test (p > .31). However, even if we analyze only the data from before the migration to Bweyeye, Rose group still did not exhibit site fidelity (p > .83), though owing primarily to small sample size (n = 24).

Because the ranging data from 2000–01 failed the site fidelity test, we could not determine the extent to which home ranges overlapped between the 1998–99 and 2000–01 study periods. However, when we added the 24 points from 2000, i.e., before the migration to Bweyeye, to the 89 points from 1998–99, the site fidelity test remained strong (p > .99) and allowed an estimate of Rose group's increase in home range size during the second study period, at least before the migration to Bweyeye. After we added the ranging data from 2000, the 95% MCP increased by 12% to 23.2 km². Similarly, the 95% and 50% utilization distributions derived from fixed kernel analysis (H = 541.5) both increased by 9% to 26.5 km² and 3.5 km², respectively, after we added data from 2000.



**Fig. 4.** Annual home range area (n = 89 daily data points) for *Colobus angolensis* at Nyungwe estimated as **(a)** 95% minimum convex polygon (20.7 km<sup>2</sup>) and **(b)** 95% fixed kernel (24.4 km<sup>2</sup>). Black areas within the gray 95% fixed kernel represent the 50% fixed kernel (3.2 km<sup>2</sup>), or core area.

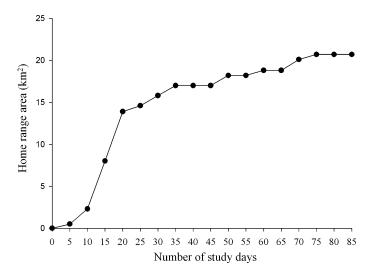


Fig. 5. Cumulative home range area vs. number of study days based on 95% MCP analysis.

#### **Rates of Movement**

We calculated rates of movement using data from the 26 d during 1998–99 when we recorded GPS locations for an individual every 30 min over a  $\geq$ 4 h period. Focal individuals traveled a mean distance of 720 m (SD = 409; range = 0–1508 m; n=26) during these observation periods, which averaged 5.12 h/d (SD = .67; range = 4.0–7.0 h; n=26). If we assume the travel rate of 141 m/h is representative of the rate of movement over an entire 12-h day, it can be used to extrapolate to a rough estimated daily path length of ca. 1700 m.

# **DISCUSSION**

# Comparisons with Other Populations of *Colobus* and Possible Costs of Large Group Size

Our results suggest that Colobus angolensis at Nyungwe spend markedly less time resting, spend more time feeding and moving, and travel much longer distances per h than black-and-white colobus in other forests (Table II). This evidence for increased foraging effort and decreased inactivity among the Nyungwe colobus relative to other populations is surprising in light of earlier research demonstrating that leaves are abundant and of unusually high quality at Nyungwe (Fimbel et al., 2001). Our activity budget and movement rate results suggest that, contrary to the impression of previous researchers (Fimbel et al., 2001), there may be substantial energetic costs to living in large groups at Nyungwe. Foraging amidst several hundred conspecifics, even under near optimal ecological conditions, may result in levels of intragroup scramble competition (van Schaik, 1989) sufficient to prevent Colobus angolensis at Nyungwe from adopting the energy conservation strategy typical of other black-and-white colobus (Dasilva, 1992, 1993; Oates, 1977a). In addition, energetic strategies of Colobus angolensis in general may differ from those of other well-studied Colobus such as C. guereza and C. polykomos (Dasilva, 1992, 1993; Oates, 1977a). Though they still spent 11% more time per day resting and traveled 42% fewer m/h than the Nyungwe colobus, conspecifics in Ituri Forest, D. R. Congo are the only other black-and-white colobus population known to devote <50% of their time to resting and to travel at >75 m/h (Table II; Bocian, 1997).

Despite the possibility our study raised that scramble competition may be intense within the large colobus groups at Nyungwe, our comparisons of black-and-white colobus activity budgets and movement rates across

Table 11. Tell vity budgets, nome range sizes, and nourly movement rates of black and winte ecologis at 15 study sites										
Species	Study site	Group size (mean) <sup>a</sup>	Rest (%)	Feed (%)	Move (%)	Social (%)	Other (%)	Home range (ha)	Movement rate (m/h)	References
Colobus angolensis <sup>b</sup>	Nyungwe, Rwanda	> 300	32	42	20	5	1	2440 <sup>c</sup>	141	This study
C. angolensis <sup>d</sup>	Ituri, D.R. Congo	14	43	27	24	5	1	371	82	Bocian (1997)
C. guereza	Kibale, Uganda	11	57	20	5	11	7	28	45	Oates (1977a,b)
C. guereza <sup>d</sup>	Ituri, D.R. Congo	8	52	19	22	5	2	100	51	Bocian (1997)
C. guereza <sup>d,e</sup>	Kakamega, Kenya	13	63	26	2	7	2	18	49	Fashing (2001)
C. guereza <sup>f,g</sup>	Entebbe, Uganda	7	58	20	12	10	1	8	32	Grimes (2000)
C. guereza	Budongo, Uganda	7	_	_	_	_	_	14	_	Suzuki (1979)
C. polykomos <sup>h</sup>	Tiwai, Sierra Leone	11	61	28	9	1	1	24	69	Dasilva (1989, 1992)
C. polykomos	Taï, Ivory Coast	16	_	_	_	_	_	77	51	Korstjens (2001)
C. satanas	Douala-Édea, Cameroon	15	$60^i$	23	4	14 <sup>j</sup>	0	60	38	McKey and Waterman (1982)
C. satanas	Lopé, Gabon	9	_	-	_	_	_	184	43	Harrison (1986); Oates (1994)
C. satanas	Forêt des Abeilles, Gabon	17	-	-	-	-	_	573	71	Fleury and Gautier-Hion (1999)
C. vellerosus	Boabeng-Fiema, Ghana	14	59	24	15	3	0	-	-	Teichroeb et al. (2003)
C. vellerosus	Bia, Ghana	16	-	_	_	-	-	48	26	Olson (1986); Oates (1994)

Table II. Activity budgets, home range sizes, and hourly movement rates of black and white colobus at 13 study sites

The table includes only those activity budget studies of  $\geq 4$  mo and ranging studies of  $\geq 6$  mo. Activity budgets are based on scan sampling of the first behavior performed for >5 s continuously unless otherwise noted. Home range areas are calculated via the grid cell method unless otherwise noted.

<sup>&</sup>lt;sup>a</sup>From Fashing (2006).

<sup>&</sup>lt;sup>b</sup>Recorded first behavior performed regardless of duration during scan samples.

<sup>&</sup>lt;sup>c</sup>Fixed kernel 95% utilization distribution over a 1-year period.

<sup>&</sup>lt;sup>d</sup>Recorded first behavior performed for >3 s continuously during scan samples.

<sup>&</sup>lt;sup>e</sup>Mean of activity budgets of 2 groups.

<sup>&</sup>lt;sup>f</sup>Mean of activity budgets for 3 groups studied for 6 mo each. Values were recalculated after discarding 18.6% of 5790 total scans which were out of sight.

<sup>&</sup>lt;sup>g</sup>Conducted instantaenous scan samples.

<sup>&</sup>lt;sup>h</sup>Recorded first behavior performed 5 s after spotting an individual.

<sup>&</sup>lt;sup>i</sup>Total of time spent sitting, lying, and clinging.

Authors included time spent self-cleaning and grooming as 1 category so time spent social (playing and grooming) is overestimated here.

sites must be regarded with caution due to differences in methodology and forest composition across studies. For example, methods of sampling activity were inconsistent across studies (Table II), though fortunately previous researchers have shown that the different methods used to study colobine activity patterns typically produce similar results (Clutton-Brock, 1977). A more critical methodological difference between our study and previous black-and-white colobus studies is that we collected both activity and ranging data primarily between 10:00–15:00 h whereas authors of most previous studies collected data during dawn-to-dusk samples. While we cannot unequivocally rule out time of day as a confounding factor in our comparisons, there is no evidence from other black-and-white colobus populations that the 10:00-15:00 h-period is typified by widely divergent activity or travel rates relative to other times of day (Bocian, 1997; Dasilva, 1989; Fashing, 1999; McKey, 1979; Oates, 1974; Teichroeb et al. 2003). Lastly, forests at black-and-white colobus study sites across Africa vary widely in vegetation structure and composition, making it impossible to control for habitat differences that might contribute to intersite variation in activity and movement patterns. Of the 3 most common tree families at Nyungwe, which combine to account for 52% of total trees, only Euphorbiaceae are also common at some of the other black-and-white colobus sites (Table I). Nyungwe is also unusual among black-and-white colobus sites in its high elevation, steep slopes, relatively open canopy, and thick layer of terrestrial herbaceous vegetation, which Fimbel et al. (2001) suggested contribute to the high nutritional quality of the vegetation at Nyungwe which in turn may permit the formation of the unusually large colobus groups there.

Another unusual feature of Rose group is that it occupied a home range far larger than any previously recorded for black-and-white colobus (Table II). They exhibited strong site fidelity while ranging widely over a 26.5-km<sup>2</sup> area during a ca. 2-vr period before suddenly migrating 13 km south of their former range where it ceased being practical for observers to follow them. Fleury and Gautier-Hion (1999) previously described seminomadic ranging patterns for Colobus satanas in the Forêt des Abeilles, Gabon, though a relocation of the magnitude we observed among the Nyungwe colobus is unprecedented. As with their high activity levels and movement rates, the wide-ranging habits of the colobus are difficult to reconcile with the abundance and high quality of foliage at Nyungwe. Occupying large home ranges and migrating into unfamiliar areas are likely to entail significant costs. For example, as range size increases, familiarity with key resource patches and the phenological patterns that determine resource availability at different locations within the range are likely to decrease. Further, expanding into unfamiliar areas increases predation risk for other

primates such as vervets (Isbell *et al.*, 1990), though the large group sizes of colobus at Nyungwe may help counteract this effect.

A possible explanation for the wide ranging habits of the Nyungwe colobus is that the food sources they exploit may have long resource renewal times, particularly when the potential destruction resulting from simultaneous visits by >300 individuals is considered. Though they live in far smaller groups than Nyungwe colobus, mountain gorillas in similar montane forest habitat in northern Rwanda do so much trampling damage to their terrestrial food patches that plants in the patches require 6–8 mo to return to their original stem heights and biomasses (Plumptre, 1993; Watts, 1987). Angolan colobus at Nyungwe also feed heavily on terrestrial vegetation, particularly Sericostachys scandens (Amaranthaceae), the mature leaves of which were among the top food items in both studies of colobus diets at Nyungwe (Fimbel et al., 2001; Vedder and Fashing, 2002, unpub. data). In our study, wide areas of terrestrial vegetation left behind after Rose group passed through them exhibited evidence of severe trampling damage, and seemed to require considerable amounts of time for recovery (Fig. 6; Fashing, pers. obs.). Lichen is another food source that could require colobus groups to range over large areas at Nyungwe. Though



**Fig. 6.** Damage to terrestrial vegetation by *Colobus angolensis* at Nyungwe. The photo shows only a small portion of the area typically damaged by colobus trampling when large groups descend to the ground to forage.

infrequently consumed during Fimbel *et al.*'s (2002) study, lichen was a major food source for the Nyungwe colobus in a study Amy Vedder conducted at a nearby location 5 yr earlier, when it accounted for 32% of the annual diet and up to 57% of the monthly diet (Vedder and Fashing, 2002). Lichen has an extraordinarily long recovery time, requiring up to 20 yr for regrowth after harvesting in the temperate montane forests of China (Kirkpatrick, 1996; Li, 2004). Thus, with the destruction caused by >300 individuals foraging simultaneously, the need to allow sufficient regeneration time for food sources such as lichen and terrestrial vegetation in exploited areas might help explain the large home range and migratory tendencies of Angolan colobus at Nyungwe, though a simultaneous study of feeding ecology and ranging patterns will be necessary to test this hypothesis properly.

# **Socioecological Convergence with Chinese Snub-nosed Monkeys**

Though their combination of large group size, wide ranging patterns, and extensive consumption of lichen and terrestrial vegetation is unique among the African colobines, Angolan colobus at Nyungwe exhibit a fascinating socioecological convergence with the snub-nosed monkeys (Rhinopithecus spp.) inhabiting the forests of China. All 3 Chinese snubnosed monkey species [Yunnan snub-nosed langur (Rhinopithecus bieti), Guizhou snub-nosed langur (R. brelichi), and Sichuan snub-nosed langur (R. roxellana)] occupy extensive (>20 km<sup>2</sup>) home ranges and form large (100-600 member) bands, though only in R. bieti are these groupings essentially permanent as in Nyungwe Colobus angolensis (Kirkpatrick, 1998). Groups of Rhinopithecus brelichi and R. roxellana frequently fission and fuse, presumably in response to temporal changes in food abundance and distribution (Bleisch et al., 1993; Bleisch and Xie, 1998; Kirkpatrick, 1998). The 3 Chinese snub-nosed species also exhibit a multitiered social organization in which the large bands consist of many 1-male units as in gelada and hamadryas baboons (Kirkpatrick, 1998). Unfortunately, researchers have not yet investigated whether the large groups of Colobus angolensis at Nyungwe represent similar aggregations of many 1-male units.

Like *Colobus angolensis* at Nyungwe, 2 of the 3 Chinese snub-nosed species, *Rhinopithecus bieti* and *R. roxellana*, feed on lichen (Kirkpatrick, 1996; Li et al., 2002; Schaller, 1985; Su et al., 1998). In fact, Kirkpatrick et al. (1998) suggested that formation of permanent large groups by *Rhinopithecus bieti* is a response to feeding almost exclusively on lichen, an ubiquitous but slowly replenishing food source in the harsh temperate montane forests where they live. They argue that when all the individuals in an

area forage together on lichen over a large home range, they are able to avoid wasting energy encountering patches previously depleted by others where lichen regrowth may not be completed for another 20 yr (Kirkpatrick et al., 1998). Heavy consumption of lichen is probably too irregular among Colobus angolensis at Nyungwe to be the selective force causing them to form large groups. However, the widespread availability of lichen may play a role, along with the abundance of high-quality mature leaves that Fimbel et al. (2001) noted, in facilitating the formation of large colobus groups at Nyungwe.

# Future Research Directions on Colobus angolensis at Nyungwe

To achieve a fuller understanding of the socioecology of the unique colobus population at Nyungwe, future studies must acquire more detailed data on the spatiotemporal characteristics of colobus food sources, the social organization within groups, and the nature and intensity of the predation pressure exerted on these groups. Our hypothesis that the wide-ranging patterns of colobus at Nyungwe can be explained by the need to allow food sources long periods to recover from trampling or browsing damage requires testing through long-term monitoring of resource renewal rates after exploitation as well as examination of the rates of colobus food patch revisitation. Further study is also essential to determine whether the large colobus groups at Nyungwe consist of many discrete 1-male units banding together as in Chinese snub-nosed monkeys (Kirkpatrick, 1998) or whether they are simply enormous multimale, multifemale groups. Lastly, the possibility we raised that there are significant costs to life in large groups for the Nyungwe colobus suggests that a relatively strong selective pressure exists, or has existed in the past, to promote large group size. One such selective pressure might be predation risk: a concurrent study of chimpanzee feeding ecology employing scatological analysis found black or brown-andwhite primate hairs (colobus or L'Hoest's monkeys) in 7 chimpanzee fecal samples (Masozera, Gakima, and Mulindahabi, pers. obs.). With the recent successful habituation of a chimpanzee community at Nyungwe, a possible link between chimpanzee predation risk and large group size in Angolan colobus deserves investigation, particularly because red colobus, the prey favored by chimpanzees in other African forests (Boesch and Boesch, 1989; Stanford, 1998; Watts and Mitani, 2002), are not found at Nyungwe.

# **ACKNOWLEDGMENTS**

We thank L'Office Rwandaise du Tourisme et des Parcs Nationaux for permission to conduct research in Nyungwe Forest. We also thank the Projet Conservation de la Forêt de Nyungwe/Wildlife Conservation Society (WCS) staff for their vital assistance clearing paths and tracking colobus across difficult terrain. A New York Consortium in Evolutionary Primatology/WCS postdoctoral fellowship supported P. Fashing's research at Nyungwe, and WCS funded the remainder of the research. We thank Mark Fashing, Tara Harris, and Gillian Woolmer for advice regarding ArcView.

# REFERENCES

- Anonymous. (2004). Nyungwe now a National Park. Wildl. Conserv. 107: 10.
- Bennett, E. L. (1986). Environmental correlates of ranging behavior in the banded langur, *Presbytis melalophos. Folia Primatol.* 47: 26–38.
- Bleisch, W. V., Cheng, A. S., Ren, X. D., and Xie, J. H. (1993). Preliminary results from a field study of wild Guizhou snub-nosed monkeys (*Rhinopithecus brelichi*). *Folia Primatol*. 60: 72–82.
- Bleisch, W. V., and Xie, J. (1998). Ecology and behavior of the Guizhou snub-nosed langur (*Rhinopithecus* [*Rhinopithecus*] *brelichi*), with a discussion of socioecology in the genus. In Jablonski, N. G. (ed.), *The Natural History of the Doucs and Snub-Nosed Monkeys*. World Scientific Press, Singapore, pp. 217–239.
- Bocian, C. M. (1997). *Niche Separation of Black-and-White Colobus Monkeys* (Colobus angolensis *and* C. guereza) *in the Ituri Forest.* Ph.D. thesis, City University of New York, New York.
- Boesch, C., and Boesch, H. (1989). Hunting behaviour of wild chimpanzees in Taï National Park. *Am. J. Phys. Anthropol.* 78: 547–573.
- Boinski, S. (1987). Habitat use by squirrel monkeys (*Saimiri oerstedii*) in Costa Rica. *Folia Primatol.* 49: 151–167.
- Breslin, P., Frunzi, N., Napoleon, E., and Ormsby, T. (1999). *Getting to Know ArcView GIS*. ESRI Press, Redlands.
- Brugiere, D., Gautier, J.-P., Moungazi, A., and Gautier-Hion, A. (2002). Primate diet and biomass in relation to vegetation composition and fruiting phenology in a rain forest in Gabon. *Int. J. Primatol.* 23: 999–1024.
- Chapman, C. A., and Pavelka, M. S. M. (2005). Group size in folivorous primates: Ecological constraints and the possible influence of social factors. *Primates* 46: 1–9.
- Clutton-Brock, T. H. (1975). Ranging behavior of red colobus (*Procolobus badius tephrosceles*) in the Gombe National Park. *Anim. Behav.* 23: 706–722.
- Clutton-Brock, T. H. (1977). Appendix I. Methodology and measurement. In Clutton-Brock, T. H. (ed.), *Primate Ecology*. Academic Press, London, pp. 585–590.
- Clutton-Brock, T. H., and Harvey, P. H. (1977a). Primate ecology and social organization. *J. Zool. (Lond.)* 183: 1–39.
- Clutton-Brock, T. H., and Harvey, P. H. (1977b). Species differences in feeding and ranging behavior in primates. In Clutton-Brock, T. H. (ed.), *Primate Ecology*. Academic Press, London, pp. 557–583.
- Crockett, C. M., and Janson, C. H. (2000). Infanticide in red howlers: Female group size, male membership, and a possible link to folivory. In van Schaik, C. P., and Janson, C. H. (eds.), *Infanticide by Males and Its Implications*. Cambridge University Press, Cambridge, UK, pp. 75–98.
- Dasilva, G. L. (1989). The Ecology of the Western Black and White Colobus (Colobus polykomos polykomos Zimmerman 1780) on a Riverine Island in South-Eastern Sierra Leone. Ph.D. thesis, University of Oxford, Oxford.
- Dasilva, G. L. (1992). The western black-and-white colobus as a low-energy strategist: Activity budgets, energy expenditure and energy intake. *J. Anim. Ecol.* 61: 79–91.

- Dasilva, G. L. (1993). Postural changes and behavioural thermoregulation in *Colobus polykomos*: The effect of climate and diet. *Afr. J. Ecol.* 31: 226–241.
- Dominy, N. J., and Duncan, B. (2001). GPS and GIS methods in an African rain forest: Applications to tropical ecology and conservation. *Conserv. Ecol.* 5: 6. [online]: http://www.consecol.org/vol5/iss2/art6
- Fashing, P. J. (1999). The Behavioral Ecology of an African Colobine Monkey: Diet, Range Use, and Patterns of Intergroup Aggression in Eastern Black and White Colobus Monkeys (Colobus guereza). Ph.D. thesis, Columbia University, New York.
- Fashing, P. J. (2001). Activity and ranging patterns of guerezas in the Kakamega Forest: Intergroup variation and implications for intragroup feeding competition. *Int. J. Primatol.* 22: 549–577.
- Fashing, P. J. (2006). African colobine monkeys: Patterns of between-group interaction. In Campbell, C., Fuentes, A., MacKinnon, K., Panger, M., and Bearder, S. (eds.), *Primates in Perspective*. Oxford University Press, Oxford, pp. 201–224.
- Fashing, P. J., and Gathua, J. M. (2004). Spatial variability in the vegetation structure and composition of an East African rain forest. *Afr. J. Ecol.* 42: 189–197.
- Fimbel, C., Vedder, A., Dierenfeld, E., and Mulindahabi, F. (2001). An ecological basis for large group size in *Colobus angolensis* in the Nyungwe Forest, Rwanda. *Afr. J. Ecol.* 39: 83–92.
- Fimbel, R. A., and Kristensen, K. A. (1994). Gold Mining Activities Within the UGZ 4 Management Zone, Nyungwe Forest, Rwanda. Report to WCS.
- Fleury, M.-C. and Gautier-Hion, A. (1999). Seminomadic ranging in a population of black colobus (*Colobus satanas*) in Gabon and its ecological correlates. *Int. J. Primatol.* 20: 491–509
- Gillespie, T. R., and Chapman, C. A. (2001). Determinants of group size in the red colobus monkey (*Procolobus badius*): An evaluation of the generality of the ecological-constraints model. *Behav. Ecol. Sociobiol.* 50: 329–338.
- Grimes, K. H. (2000) Guereza Dietary and Behavioural Patterns at the Entebbe Botanical Gardens. Ph.D. thesis, The University of Calgary, Calgary.
- Groves, C. P. (1973). Notes on the ecology and behaviour of the Angola colobus (*Colobus angolensis* P. L. Sclater 1860) in N. E. Tanzania. *Folia Primatol*. 20: 12–26.
- Groves, C. P. (2001). Primate Taxonomy. Smithsonian Institution Press, Washington.
- Harrison, M. J. S. (1986). Feeding ecology of black colobus, *Colobus satanas*, in central Gabon. In Else, J. G., and Lee, P. C. (eds.), *Primate Ecology and Conservation*. Cambridge University Press, Cambridge, pp. 31–37.
- Hooge, P. N., Eichenlaub, W. M., and Solomon, E. K. (1999). Using GIS to analyze animal movements in the marine environment. Unpublished manuscript and online documentation. [online]: http://www.absc.usgs.gov/glba/gistools/index.htm
- Isbell, L. A., Cheney, D. L., and Seyfarth, R. M. (1990). Costs and benefits of home range shifts among vervet monkeys (*Cercopithecus aethiops*) in Amboseli National Park, Kenya. *Behav. Ecol. Sociobiol.* 27: 351–358.
- Kanga, E. M. (2001). Survey of black and white colobus monkeys (Colobus angolensis palliatus) in Shimba Hills National Reserve and Maluganji Sanctuary, Kenya. Am. Soc. Primatol. Bull. 25: 8–9.
- Kanga, E. M., and Heidi, C. M. (1999/2000). Survey of the Angolan black-and-white colobus monkey, *Colobus angolensis palliatus*, in the Diani Forests, Kenya. *Afr. Primat.* 4: 50–54.
- Kaplin, B. A. (2001). Ranging behavior of two species of guenons (*Cercopithecus lhoesti* and *C. mitis doggetti*) in the Nyungwe Forest Reserve, Rwanda. *Int. J. Primatol.* 22: 521–548.
- Kernohan, B. J., Gitzen, R. A., and Millspaugh, J. J. (2001). Analysis of animal space use and movements. In Millspaugh, J. J., and Marzluff, J. M. (eds.), *Radio Tracking and Animal Populations*. Academic Press, San Diego, pp. 125–166.
- Kinnaird, M. F., and O'Brien, T. G. (2000). Comparative movement patterns of two semiterrestrial cercopithecine primates: The Tana River crested mangabey and the Sulawesi

- crested black macaque. In Boinski, S., and Garber, P. A. (eds.), *On the Move: How and Why Animals Travel in Groups*. University of Chicago Press, Chicago, pp. 327–350.
- Kirkpatrick, R. C. (1996). Ecology and Behavior of the Yunnan Snub-Nosed Langur (Rhinop-ithecus bieti, Colobinae). Ph.D. thesis, University of California, Davis.
- Kirkpatrick, R. C. (1998). Ecology and behavior of snub-nosed and douc langurs. In Jablonski, N. G. (ed.), *The Natural History of the Doucs and Snub-Nosed Monkeys*. World Scientific Press, Singapore, pp. 155–190.
- Kirkpatrick, R. C., Long, Y. C., Zhong, T., and Xiao, L. (1998). Social organization and range use in the Yunnan snub-nosed monkey *Rhinopithecus bieti. Int. J. Primatol.* 19: 13–51.
- Korstjens, A. H. (2001). The Mob, the Secret Sorority, and the Phantoms: An Analysis of the Socio-ecological Strategies of the Three Colobines at Taï. Ph.D. thesis, University of Utrecht, Utrecht.
- Li, Y. (2004). The effect of forest clear-cutting on habitat use in Sichuan snub-nosed monkey (*Rhinopithecus roxellana*) in Shennongjia Nature Reserve, China. *Primates* 45: 69–72.
- Li, Y., Stanford, C. B., and Yang, Y. (2002). Winter feeding tree choice in Sichuan snub-nosed monkeys (*Rhinopithecus roxellanae*) in Shennongjia Nature Reserve, China. *Int. J. Pri-matol.* 23: 657–675.
- Maisels, F., Gautier-Hion, A., and Gautier, J.-P. (1994). Diets of two sympatric colobines in Zaire: More evidence on seed-eating in forests on poor soils. *Int. J. Primatol.* 15: 681–701.
- Maisels, F., Keming, E., Kemei, M., and Toh, C. (2001) The extirpation of large mammals and implications for montane forest conservation: The case of the Kilum-Ijim Forest, Northwest Province, Cameroon. *Oryx* 35: 322–331.
- McKey, D. B. (1979). Plant Chemical Defenses and the Feeding and Ranging Behavior of Colobus Monkeys in African Rainforests. Ph.D. thesis, University of Michigan, Ann Arbor.
- McKey, D. B., and Waterman, P. G. (1982). Ranging behavior of a group of black colobus (*Colobus satanas*) in the Douala-Edea Reserve, Cameroon. *Folia Primatol.* 39: 264–304.
- Milton, K. (1980). *The Foraging Strategy of Howler Monkeys: A Study in Primate Economics*. Columbia University Press, New York.
- Milton, K. (1998). Physiological ecology of howlers (*Alouatta*): Energetic and digestive considerations and comparison with the Colobinae. *Int. J. Primatol.* 19: 513–547.
- Moreno-Black, G. S., and Maples, W. R. (1977). Differential habitat utilization of four Cercopithecidae in a Kenyan forest. *Folia Primatol.* 27: 85–107.
- Oates, J. F. (1974). The Ecology and Behaviour of the Black-and-White Colobus Monkey (Colobus guereza Rüppell) in East Africa. Ph.D. thesis, University of London, London.
- Oates, J. F. (1977a). The guereza and its food. In Clutton-Brock, T. H. (ed.), *Primate Ecology: Studies of Feeding and Ranging Behavior in Lemurs, Monkeys and Apes*. Academic Press, New York, pp. 275–321.
- Oates, J. F. (1977b). The social life of a black-and-white colobus monkey, *Colobus guereza*. Z. *Tierpsychol*. 45: 1–60.
- Oates, J. F. (1994). The natural history of African colobines. In Davies, A. G., and Oates, J. F. (eds.), *Colobine Monkeys: Their Ecology, Behavior and Evolution*. Cambridge University Press, Cambridge, pp. 75–128.
- Olson, D. K. (1986). Determining range size for arboreal monkeys: Methods, assumptions, and accuracy. In Taub, D. M., and King, F. A. (eds.), *Current Perspectives in Primate Social Dynamics*. Van Nostrand Reinhold, New York, pp. 212–227.
- Olupot, W., Chapman, C. A., Waser, P., and Isabirye-Basuta, G. (1997). Mangabey (*Cercopithecus albigena*) ranging patterns in relation to fruit availability and the risk of parasite infection in Kibale National Park, Uganda. *Am. J. Primatol.* 43: 65–78.
- Plumptre, A. J. (1993). The effects of trampling damage by herbivores on the vegetation of the Park National des Volcans, Rwanda. *Afr. J. Ecol.* 32: 115–129.
- Plumptre, A. J., Masozera, M., Fashing, P. J., McNeilage, A., Ewango, C., Kaplin, B. A., and Liengola, I. (2002). Biodiversity Surveys of the Nyungwe Forest Reserve in S.W. Rwanda. *WCS Working Papers* 18: 1–92.

- Robbins, M. M., and McNeilage, A. (2003). Home range and frugivory patterns of mountain gorillas in Bwindi Impenetrable National Park, Uganda. *Int. J. Primatol.* 24: 467–491.
- Schaller, G. B. (1985). China's golden treasure. Int. Wildlife 15: 29-31.
- Seaman, D. E., Millspaugh, J. J., Kernohan, B. J., Brundige, G. C., Raedeke, K. J., and Gitzen, R. A. (1999). Effects of sample size on kernel home range estimates. *J. Wildl. Manage*. 63: 739–747.
- Seaman, D. E., and Powell, R. A. (1996). An evaluation of the accuracy of kernel density estimators for home range analysis. *Ecology* 77: 2075–2085.
- Stanford, C. B. (1991). The capped langur in Bangladesh: Behavioral ecology and reproductive tactics. Contrib. Primatol. 26: 1–179.
- Stanford, C. B. (1998). *Chimpanzee and Red Colobus: The Ecology of Predator and Prey*. Harvard University Press, Cambridge.
- Steenbeek, R., and van Schaik, C. P. (2001). Competition and group size in Thomas's langurs (*Presbytis thomasi*): The folivore paradox revisited. *Behav. Ecol. Sociobiol.* 49: 100–110.
- Sterling, E. J., Nguyen, N., and Fashing, P. J. (2000). Spatial patterning in nocturnal prosimians: a review of methods and relevance to studies of sociality. *Am. J. Primatol.* 51: 3–19.
- Su, Y., Ren, R., Yan, K., Li, J., Zhou, Y., Zhu, Z., Hu, Z., and Hu, Y. (1998). Preliminary survey of the home range and ranging behavior of golden monkeys (*Rhinopithecus* [*Rhinopithecus*] roxellana) in Shennongjia National Natural Reserve, Hubei, China. In Jablonski, N. G. (ed.), *The Natural History of the Doucs and Snub-Nosed Monkeys*. World Scientific Press, Singapore, pp. 255–277.
- Sun, C., Kaplin, B. A., Kristensen, K. A., Munyaligoga, V., Mvukiyumwami, J., Kajondo, K., and Moermond, T. C. (1996). Tree phenology in a tropical montane forest in Rwanda. *Biotropica* 28: 668–681.
- Suzuki, A. (1979). The variation and adaptation of social groups of chimpanzees and black and white colobus monkeys. In Bernstein, I. S., and Smith, E. O. (eds.), *Primate Ecology and Human Origins*. Garland, New York, pp. 153–173.
- Teichroeb, J. A., Saj, T. L., Paterson, J. D., and Sicotte, P. (2003). Effect of group size on activity budgets of *Colobus vellerosus* in Ghana. *Int. J. Primatol.* 24: 743–758.
- van Schaik, C. P. (1989). The ecology of social relationships amongst female primates. In Standen, V., and Foley, R. A. (eds.), *Comparative Socioecology: The Behavioral Ecology of Humans and Other Mammals*. Blackwell, Oxford, pp. 195–218.
- Vedder, A., and Fashing, P. J. (2002). Diet of a 300-member Angolan colobus monkey (Colobus angolensis) supergroup in the Nyungwe Forest, Rwanda. Am. J. Phys. Anthropol. S34: 159–160.
- Vie, J. C., Richard-Hansen, C., and Fournier-Chambrillon, C. (2001). Abundance, use of space, and activity patterns of white-faced sakis (*Pithecia pithecia*) in French Guiana. *Am. J. Primatol.* 55: 203–221.
- Watts, D. P. (1987). Effects of mountain gorilla foraging activities on the productivity of their food species. *Afr. J. Ecol.* 25: 155–163.
- Watts, D. P. (1998). Long-term habitat use by mountain gorillas (*Gorilla gorilla beringei*). 1. Consistency, variation, and home range size and stability. *Int. J. Primatol.* 19: 651–680.
- Watts, D. P., and Mitani, J. C. (2002). Hunting behavior of chimpanzees at Ngogo, Kibale National Park, Uganda. *Int. J. Primatol.* 23: 1–28.
- Weber, W. (1989). Conservation and Development on the Zaire-Nile Divide: An Analysis of Value Conflicts and Convergence in the Management of Afromontane Forests in Rwanda. Ph.D. thesis, University of Wisconsin.
- Worton, B. J. (1987). A review of models of home range for animal movement. *Ecol. Modell*. 38: 277–298.
- Worton, B. J. (1989). Kernel methods for estimating the utilization distribution in home-range studies. *Ecology* 70: 164–168.
- Zhang, S.-Y. (1995). Activity and ranging patterns in relation to fruit utilization by brown capuchins (*Cebus apella*) in French Guiana. *Int. J. Primatol.* 16: 489–507.